

Morningside BASC-3 Data 3-7-23

Universal Screener Summary

Spring '22 - '23 (Feb/March 2023 BASC-3 BESS)



Morningside Elementary School 2/6/2023 - 3/3/2023, Behavioral and Emotional Risk Index

Behavioral and Emotional Risk Index BESS-3 (Teacher)

Extremely Elevated Risk

1%

11 students District average: 7%

Elevated Risk

8%

59 students District average: 15%

Normal Risk

91% 705 students District average: 78%



Risk Distribution by Grade

Grade				
Kindergarten 137 students	96% 131	3%	1%	
1st Grade 144 students	90% 129	8%	3%	
2nd Grade 126 students	93% 117	6%	2%	
3rd Grade 137 students	89%	10% 14	1%	
4th Grade 118 students	85%	14% 16	2%	
5th Grade 113 students	94% 106	6%	0%	

Behavioral and Emotional Risk Index BESS-3 (Student)

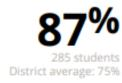


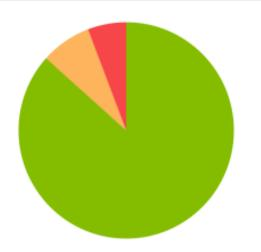
6%
19 students
District average: 6%

Elevated Risk

25 students District average: 18%

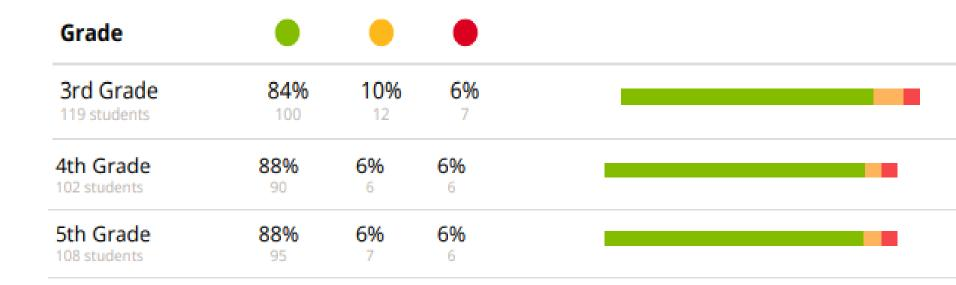
Normal Risk





3rd, 4th, and 5th Student Surveys

Risk Distribution by Grade



Parent Surveys (38)

Behavioral and Emotional Risk Index BESS-3 (Parent)

Extremely Elevated Risk

3%

1 students District average: 2%

Elevated Risk

3%

1 students District average: 7%

Normal Risk

95%

36 students District average: 90%

